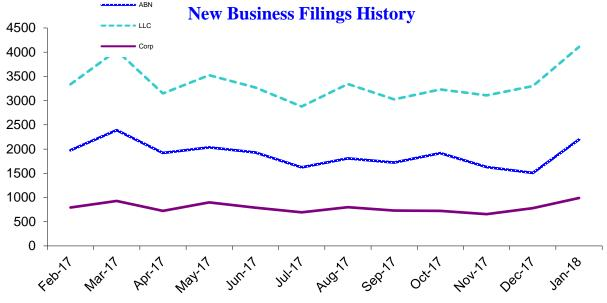


Monthly update from Oregon's Secretary of State Dennis Richardson

New Business Applications

Business Type	Latest Month	Previous Month	12 Months Ago	Change Year Ago
Assumed Business Names	2,197	1,507	2,057	6.8%
Limited Liability Companies	4,110	3,301	3,221	27.6%
New Corporations				
(Domestic & Foreign: Business, Nonprofit, Professional)	990	778	871	13.7%
Business Registry Total	7,297	5,586	6,149	18.7%



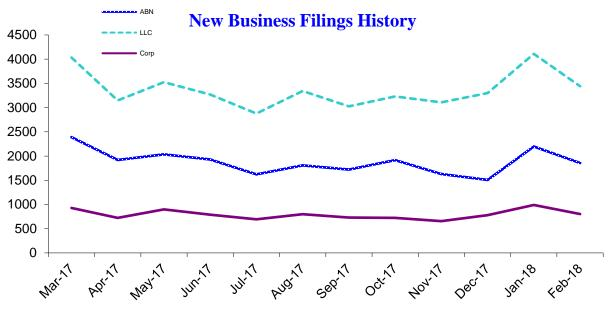
Business Type	Latest Month	Previous Month	12 Months Ago	Change Year Ago
Assumed Business Names	126,887	126,409	128,384	-1.2%
Limited Liability Companies	191,408	188,931	175,921	8.8%
Oregon Corporations	116,832	116,370	116,110	0.6%
Other	2,966	2,966	3,053	-2.8%
Business Registry Total	438,093	434,676	423,468	3.5%



Monthly update from Oregon's Secretary of State Dennis Richardson

New Business Applications

Business Type	Latest Month	Previous Month	12 Months Ago	Change Year Ago
Assumed Business Names	1,858	2,197	1,974	-5.9%
Limited Liability Companies	3,443	4,110	3,336	3.2%
New Corporations				
(Domestic & Foreign: Business, Nonprofit, Professional)	802	990	793	1.1%
Business Registry Total	6,103	7,297	6,103	0.0%



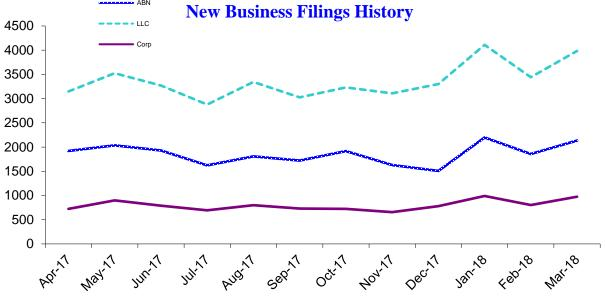
Business Type	Latest Month	Previous Month	12 Months Ago	Change Year Ago
Assumed Business Names	126,323	126,887	128,119	-1.4%
Limited Liability Companies	192,562	191,408	177,689	8.4%
Oregon Corporations	116,606	116,832	116,206	0.3%
Other	2,967	2,966	3,041	-2.4%
Business Registry Total	438,458	438,093	425,055	3.2%



Monthly update from Oregon's Secretary of State Dennis Richardson

Business Type	Latest Month	Previous Month	12 Months Ago	Change Year Ago
Assumed Business Names	2,135	1,858	2,390	-10.7%
Limited Liability Companies	3,984	3,443	4,035	-1.3%
New Corporations				
(Domestic & Foreign: Business, Nonprofit, Professional)	976	802	928	5.2%
Business Registry Total	7,095	6,103	7,353	-3.5%
ABN New Business Fil	ings History	Y		

New Business Applications



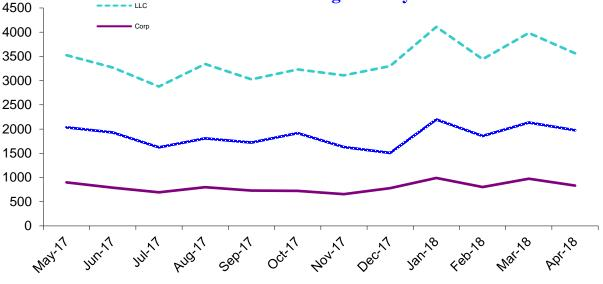
Business Type	Latest Month	Previous Month	12 Months Ago	Change Year Ago
Assumed Business Names	126,357	126,323	128,264	-1.5%
Limited Liability Companies	194,506	192,562	179,656	8.3%
Oregon Corporations	116,815	116,606	116,630	0.2%
Other	2,968	2,967	3,037	-2.3%
Business Registry Total	440,646	438,458	427,587	3.1%



Monthly update from Oregon's Secretary of State Dennis Richardson

Business Type	9		Latest Month	Previous Month	12 Months Ago	Change Year Ago
Assumed Busin	ess Names		1.975	2.135	1.921	2.8%
Limited Liability	Companies		3,565	3.984	3.148	13.2%
New Corporation			-,	-,	-, -	
•		Nonprofit, Professional)	832	976	724	14.9%
Bu	isiness Registry	Total	6,372	7,095	5,793	10.0%
	ABN	New Business Fili	ngs History	y		
4500	LLC					
4000 -	Corp			12	100	
3500 -					See.	

New Business Applications



Business Type	Latest Month	Previous Month	12 Months Ago	Change Year Ago
Assumed Business Names	126,238	126,357	127,755	-1.2%
Limited Liability Companies	195,863	194,506	180,364	8.6%
Oregon Corporations	116,941	116,815	116,196	0.6%
Other	2,970	2,968	3,015	-1.5%
Business Registry Total	442,012	440,646	427,330	3.4%



Monthly update from Oregon's Secretary of State Dennis Richardson

Business Typ	e	Latest Month	Previous Month	12 Months Ago	Change Year Ago
Assumed Busi	nass Namas	1,886	1,975	2,035	-7.3%
Limited Liability		3,687	3,565	3,524	4.6%
New Corporation		-,	-,	-,	
(Domestic &	Foreign: Business, Nonprofit, Professional)	838	832	897	-6.6%
В	usiness Registry Total	6,411	6,372	6,456	-0.7%
4500 ¬	ILC New Business Filin	gs History	7		
4000 -	Corp				
3500 -		and the second	a server		
3000 -					
2500 -					
2000 -				Concernation of the local division of the lo	
1500 -		- Aller			
1000 -					
500 -					
0 +			1		- <u> </u>]
Junn	1 JULYI RUGI GERT OCTI NOUT DE	11 Jan 18	Febrio Mar	,	Nay 18

New Business Applications

Business Type	Latest Month	Previous Month	12 Months Ago	Change Year Ago
Assumed Business Names	125,741	126,238	127,885	-1.7%
Limited Liability Companies	196,322	195,863	181,640	8.1%
Oregon Corporations	116,745	116,941	116,376	0.3%
Other	2,965	2,970	3,020	-1.8%
Business Registry Total	441,773	442,012	428,921	3.0%



Monthly update from Oregon's Secretary of State Dennis Richardson

Business Type	Latest Month	Previous Month	12 Months Ago	Change Year Ago
Assumed Business Names	1,791	1,886	1,928	-7.1%
imited Liability Companies	3,630	3,687	3,271	11.0%
New Corporations	N 004	000		1.00
(Domestic & Foreign: Business, Nonprofit, Profession Business Registry Total	al) 824 6,245	838 6,411	788 5,987	4.6%
4500 4000 - Corp	ss Filings History	y		
3500 -				
3500 - 3000 -				
3500 - 3000 - 2500 -				
3500 - 3000 - 2500 - 2000 -				
3500 - 3000 - 2500 - 2000 - 1500 -				

New Business Applications

Business Type	Latest Month	Previous Month	12 Months Ago	Change Year Ago
Assumed Business Names	126,328	125,741	127,544	-1.0%
Limited Liability Companies	197,673	196,322	182,646	8.2%
Oregon Corporations	116,926	116,745	116,265	0.6%
Other	2,973	2,965	3,016	-1.4%
Business Registry Total	443,900	441,773	429,471	3.4%



Monthly update from Oregon's Secretary of State Dennis Richardson

		Latest	Previous	12 Months	Change
Business Type		Month	Month	Ago	Year Ago
Assumed Busine	ess Names	1,666	1,791	1,621	2.8%
Limited Liability	-	3,129	3,630	2,878	8.7%
New Corporation			004		
	oreign: Business, Nonprofit, Professional)	711	824	694 5 4 0 2	2.4% 6.0%
DU	siness Registry Total	5,506	6,245	5,193	0.0%
	ABN Now Pusiness Fili	nga Uistom	7		
4500]	New Business Fili	iigs mistory	Ŷ		
4000 -	Corp				
4000 - 3500 -	Corp				
	Corp	A contraction		\	
3500 -	Corp		· · · · ·		· · ·
3500 - 3000 -	Corp	· · · · · ·	· · · · · ·		· · ·
3500 - 3000 - 2500 -	Corp	· · · · · ·			
3500 - 3000 - 2500 - 2000 -	Corp	· · · · · · · ·			
3500 - 3000 - 2500 - 2000 - 1500 -	Corp	· · · · · · · · · · · · · · · · · · ·			

New Business Applications

Business Type	Latest Month	Previous Month	12 Months Ago	Change Year Ago
Assumed Business Names	128,194	126,328	127,326	0.7%
Limited Liability Companies	197,761	197,673	183,218	7.9%
Oregon Corporations	116,965	116,926	116,275	0.6%
Other	2,956	2,973	3,020	-2.1%
Business Registry Total	445,876	443,900	429,839	3.7%



Monthly update from Oregon's Secretary of State Dennis Richardson

Business Ty	De	Latest Month	Previous Month	12 Months Ago	Change Year Ago
Assumed Bus	iness Names	1,775	1,666	1,807	-1.8%
	ty Companies	3,287	3,129	3,344	-1.7%
New Corporat		04.4	744	004	4.00
-	Foreign: Business, Nonprofit, Professional) Business Registry Total	814 5,876	711 5,506	801 5,952	1.6% -1.3%
4500 -	ABN New Business Filin	ngs History	y		
4500		igs mistor	y		
4000 -	Corp				
3500 -	and the second				
3000 -					
2500 -					
2000 -	\sim				
1500 -					
1000 -					
500 -					
0 ∔		I	1 1	1	
0	1 000 NON Dec Jen 4ep No	still ports	1 1	8 JUI-18	1 1

New Business Applications

Business Type	Latest Month	Previous Month	12 Months Ago	Change Year Ago
Assumed Business Names	128,436	128,194	126,908	1.2%
Limited Liability Companies	199,406	197,761	184,223	8.2%
Oregon Corporations	116,882	116,965	116,235	0.6%
Other	2,962	2,956	3,008	-1.5%
Business Registry Total	447,686	445,876	430,374	4.0%



Monthly update from Oregon's Secretary of State Dennis Richardson

Business Type		Latest Month	Previous Month	12 Months Ago	Change Year Ago
Assumed Busines	ss Names	1,558	1,775	1,721	-9.5%
Limited Liability C	-	3,014	3,287	3,025	-0.4%
New Corporations	s reign: Business, Nonprofit, Professional)	693	814	729	-4.9%
	iness Registry Total	5,265	5,876	5,475	-4.9%
4500 4000 3500	ABN New Business Film	ngs History	y 		
3000 -					
3000 - 2500 - 2000 -					
2500 -					
2500 - 2000 -		N SOLAS SALAS S			
2500 - 2000 - 1500 -					

New Business Applications

Business Type	Latest Month	Previous Month	12 Months Ago	Change Year Ago
Assumed Business Names	128,424	128,436	126,957	1.2%
Limited Liability Companies	200,340	199,406	185,334	8.1%
Oregon Corporations	116,954	116,882	116,385	0.5%
Other	2,967	2,962	3,003	-1.2%
Business Registry Total	448,685	447,686	431,679	3.9%



Monthly update from Oregon's Secretary of State Dennis Richardson

	-				
		Latest	Previous	12 Months	Change
Business Type		Month	Month	Ago	Year Ago
Assumed Business I	Names	1,926	1,558	1,917	0.5%
Limited Liability Com	ıpanies	3,522	3,014	3,231	9.0%
New Corporations		0.07	000	705	44.00/
•	gn: Business, Nonprofit, Professional) ess Registry Total	807 6,255	693 5,265	725 5,873	<u>11.3%</u> 6.5%
Dusine		0,233	5,205	5,075	0.570
	ABN New Business Filin	ngs History	7		
4500]		igs mistory	Y		
4000 -	Corp				
3500 -	and the second sec		L.		
3000 -					
2500 -	•				
2000 -					ARRAY CONTRACTOR
1500 -					
1000 -					
500 -					
0 +			. Դ	۰ م	. 6
404,17 De	ser Jan fapi hai par he	y	JULY BUD		ANY ANY
4° 0°	3, 731, 401, Wo. bb. We	No Priv	In Ans	Ser	00

New Business Applications

Business Type	Latest Month	Previous Month	12 Months Ago	Change Year Ago
Assumed Business Names	128,798	128,424	126,797	1.6%
Limited Liability Companies	201,801	200,340	186,740	8.1%
Oregon Corporations	117,205	116,954	116,454	0.6%
Other	2,964	2,967	2,982	-0.6%
Business Registry Total	450,768	448,685	432,973	4.1%



Monthly update from Oregon's Secretary of State Dennis Richardson

Business Type	Latest Month	Previous Month	12 Months Ago	Change Year Ago
Assumed Business Names	1,555	1,926	1,628	-4.5%
Limited Liability Companies	2,970	3,522	3,110	-4.5%
New Corporations				
(Domestic & Foreign: Business, Nonprofit, Professional)	744	807	656	13.4%
Business Registry Total	5,269	6,255	5,394	-2.3%
4500 7 LLC New Business Filin	ngs History	7		
4000 - Corp				
3500 -				
3000 -				
2500 -				
2000 -		_		_
1500 -			Second Second	And a start of the
1000 -				
500 -				
0 +			1	
Decry Jan 6 ept Natio April Nation	un 8 juin 8	AUG GER	8 0 ⁰⁰¹ .	NOVIO

New Business Applications

Business Type	Latest Month	Previous Month	12 Months Ago	Change Year Ago
Assumed Business Names	128,220	128,798	126,466	1.4%
Limited Liability Companies	202,035	201,801	187,537	7.7%
Oregon Corporations	117,104	117,205	116,355	0.6%
Other	2,963	2,964	2,975	-0.4%
Business Registry Total	450,322	450,768	433,333	3.9%



0 -

Jan 18

Febrile Marile

Business Report

Monthly update from Oregon's Secretary of State Dennis Richardson

Business Type	Latest Month	Previous Month	12 Months Ago	Change Year Ago
Assumed Business Names	1,474	1,555	1,507	-2.2%
Limited Liability Companies New Corporations	3,044	2,970	3,301	-7.8%
(Domestic & Foreign: Business, Nonprofit, Professional)	758	744	778	-2.6%
Business Registry Total	5,276	5,269	5,586	-5.5%
ABN ABN New Business Fili ABN New Business Fili Corp 3500 - 3000 - 2500 - 2000 - 1500 - 1000 -	ngs History	Y 		
500 -				

New Business Applications

Active Business Filings

Jun 18 Jul 18

AUG18

980,18

0^{ct, 1}8 10¹ 18 10^{ct, 18}

Maying

A91,18

Business Type	Latest Month	Previous Month	12 Months Ago	Change Year Ago
Assumed Business Names	128,011	128,220	126,409	1.3%
Limited Liability Companies	202,980	202,035	188,931	7.4%
Oregon Corporations	117,144	117,104	116,370	0.7%
Other	2,957	2,963	2,966	-0.3%
Business Registry Total	451,092	450,322	434,676	3.8%